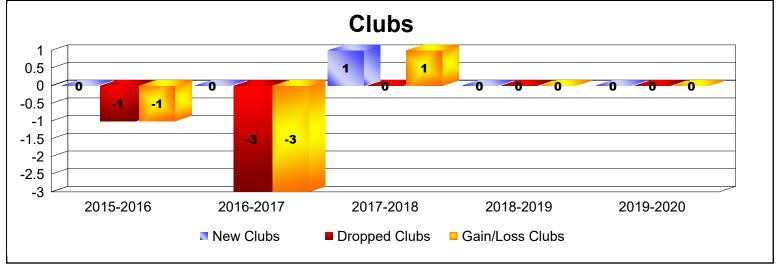
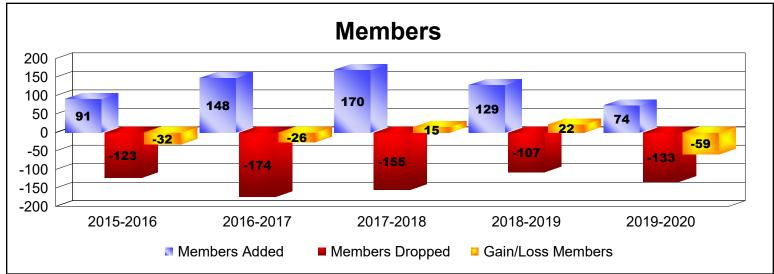
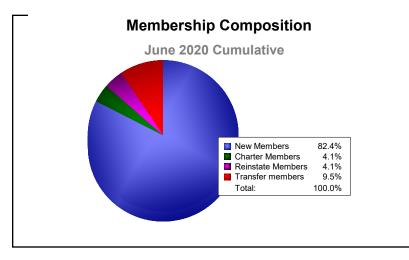
District N 4

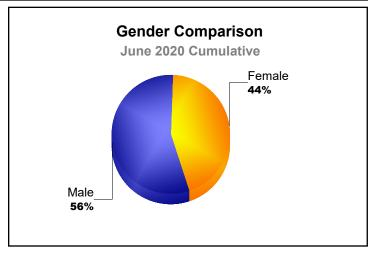
As of June 2020 Cumulative

Year	New Clubs	Dropped Clubs	Gain/ Loss Clubs	New Members	Charter Members	Reinstate Members	Transfer Members	Total Member Added	Total Members Dropped	Gain/ Loss Members
2015-2016	0	-1	-1	81	5	1	4	91	-123	-32
2016-2017	0	-3	-3	133	1	7	7	148	-174	-26
2017-2018	1	0	1	137	25	3	5	170	-155	15
2018-2019	0	0	0	123	2	0	4	129	-107	22
2019-2020	0	0	0	61	3	3	7	74	-133	-59
Average	0	-1	-1	107	7	3	5	122	-138	-16









MBR0065 Page 1 of 1 7/7/2020 3:43:18AM